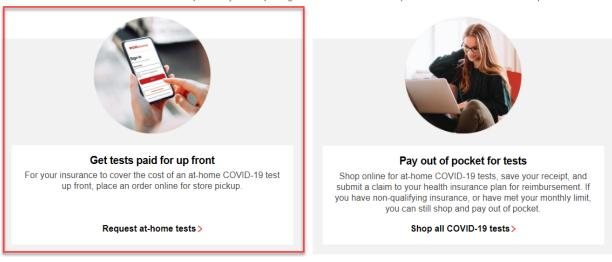
Get \$0 at-home COVID-19 tests at CVS Pharmacies

Starting February 15, 2022, get \$0 at-home over the counter (OTC) COVID-19 tests at most CVS Pharmacy locations. *


At-home COVID-19 tests are covered by many insurance plans*

Non-Medicare/Medicaid insurance plans may cover up to eight at-home COVID-19 tests per month. Returns will not be accepted.



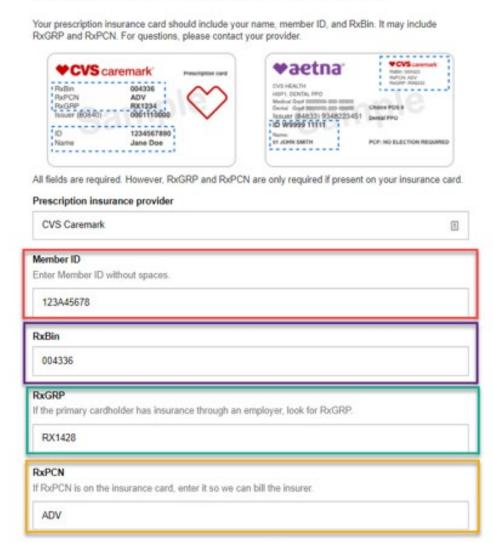
To request at-home test kits, visit the CVS Caremark COVID-19 Education website.

- 1. Select Request at-home tests
- 2. Answer a few simple questions and select the store for pick-up
- 3. Sign-in to your CVS Pharmacy Account
- 4. Get your Healthcare ID Card



- 5. Once you get to the Enter RX Screen, enter:
 - a. Prescription Insurance Provider: CVS Caremark
 - b. Member ID: Enter without first 3 letters (E.g., 123A45678)
 - c. **RxBin:** Enter exactly as written on your ID card (E.g., 004336)
 - d. RxGRP: Enter exactly as written on your ID card (E.g., RX1428)
 - e. RxPCN: Enter exactly as written on your ID card (E.g., ADV)

Enter Rx insurance information



Once your order is ready, we'll send you an email or text. Then stop in and see any CVS Pharmacy cashier at the front of the store** and provide your name and confirmation code to pick it up.

Please note, online ordering is for members with employer-sponsored medical coverage. Medicare and Medicaid members can visit their local CVS Pharmacy in person.

^{*} Does not include CVS pharmacies located in Target or Schnucks Pharmacies.

^{**} Tests are not available in the drive-through. Orders not picked up within 72 hours will be cancelled